biology letters

Methane emissions by alpine plant communities in the Qinghai –Tibet Plateau

Guangmin Cao, Xingliang Xu, Ruijun Long, Qilan Wang, Changting Wang, Yangong Du and Xinquan Zhao

Biol. Lett. 2008 4, 681-684 doi: 10.1098/rsbl.2008.0373

References

This article cites 12 articles, 1 of which can be accessed free

http://rsbl.royalsocietypublishing.org/content/4/6/681.full.html#ref-list-1

Subject collections

Articles on similar topics can be found in the following collections

ecology (465 articles)

environmental science (107 articles)

Email alerting service

Receive free email alerts when new articles cite this article - sign up in the box at the top right-hand corner of the article or click **here**

To subscribe to Biol. Lett. go to: http://rsbl.royalsocietypublishing.org/subscriptions



Biol. Lett. (2008) 4, 681–684 doi:10.1098/rsbl.2008.0373 Published online 26 August 2008

Global change biology

Methane emissions by alpine plant communities in the Qinghai–Tibet Plateau

Guangmin Cao¹, Xingliang Xu^{2,*}, Ruijun Long¹, Qilan Wang¹, Changting Wang¹, Yangong Du¹ and Xinquan Zhao¹

¹Northwest Plateau Institute of Biology, CAS, 59 Xiguan Dajie, Xining, Qinghai 810001, People's Republic of China ²Key Laboratory of Ecosystem Network Observation and Modelling, Institute of Geographic Sciences and Natural Resources Research, CAS, PO Box 9719, Beijing 100101, People's Republic of China *Author for correspondence (xuxingl@hotmail.com).

For the first time to our knowledge, we report here methane emissions by plant communities in alpine ecosystems in the Qinghai-Tibet Plateau. This has been achieved through long-term field observations from June 2003 to July 2006 using a closed chamber technique. Strong methane emission at the rate of 26.2 ± 1.2 and $7.8\pm1.1\,\mu g$ CH₄ m⁻² h⁻¹ was observed for a grass community in a Kobresia humilis meadow and a Potentilla fruticosa meadow, respectively. A shrub community in the Potentilla meadow consumed atmospheric methane at the rate of $5.8\pm1.3\,\mu g$ CH₄ m⁻² h⁻¹ on a regional basis; plants from alpine meadows contribute at least 0.13 Tg CH₄ yr⁻¹ in the Tibetan Plateau. This finding has important implications with regard to the regional methane budget and species-level difference should be considered when assessing methane emissions by plants.

Keywords: alpine meadows; methane emission; plant community

1. INTRODUCTION

A recent study showed that living plants can emit methane under aerobic conditions. Mehtane emission by living plants was estimated to be 62–236 Tg CH₄ yr⁻¹ on a global basis (Keppler et al. 2006), contributing greatly to the annual global methane budget (Bousquet et al. 2006). Using stable isotopes, global plant emissions were estimated to range from 0 to $176 \, \mathrm{Tg} \, \mathrm{CH_4} \, \mathrm{yr}^{-1}$ (Ferretti et al. 2007). Dueck et al. (2007) reported that the maximal methane emission by plants was only 0.3 per cent of the values observed by Keppler et al. (2006), and concluded that there was no evidence for substantial aerobic methane emission by plants. These controversial findings have resulted in considerable debate about the role of plants in contributing to the global methane budget. Recently, Wang et al. (2008) reported that seven out of nine shrub species examined emitted methane, while none of 25 herbaceous xerophytes showed significant methane emissions in the Inner Mongolia steppes. Furthermore, Keppler et al. (2008) suggested that methoxyl groups of plant pectin were a precursor of atmospheric methane using deuterium-labelling techniques. This indicates that living plants can produce methane under aerobic conditions. However, so far, little is known about the patterns of methane emissions by plant communities under field conditions.

Alpine meadows occupy 35 per cent of the Qinghai—Tibet Plateau that extends more than 2.5 million km² (Zheng & Zhu 2000), but only a few studies have been conducted to investigate the role of plant communities in methane emissions. We hypothesized here that herbaceous and shrub communities have different methane emission patterns. This was tested by conducting a three year experiment in three plant communities in alpine meadows in the Qinghai—Tibet Plateau.

2. MATERIAL AND METHODS

This study was conducted in two alpine ecosystems: a Kobresia humilis meadow and a Potentilla fruticosa meadow. The structure of the Kobresia meadow was very simple and was only occupied by a herbaceous layer. Dominant species were K. humilis, Saussurea superba, Potentilla saundersiana, Leontopodium nanum, Lancea tibetica, Festuca ovina, Festuca rubra, Stipa aliena, Elymus nutans, Helictotrichon tibetica, Koeleria cristata and Poa crymophila. The Potentilla meadow was composed of shrub (dominated by P. fruticosa) and herbaceous layers (occupied by F. rubra, Stipa alpine, K. humilis, E. nutans, Polygonum viviparum, Poa praten and P. saundersiana). Shrubs were 60 cm high, with approximately 3 cm depth litter in shrub parts. These meadows have been used as winter pasture from late September to the end of next April since 1982. The soils developed in the Kobresia and the Potentilla meadows were Mat-Gryic Cambisol and Mol-Gryic Cambisol (Chinese Soil Taxonomy Research Group 1995), corresponding to Gelic Cambisol (WRB 1998). Basic soil properties of both sites are shown in table 1.

In May 2003, three plant communities were selected to measure methane emissions by plants. One was established in the Kobresia meadow, representing a 'grass community'. The other two were selected from herbaceous and shrub parts of the Potentilla meadow, representing a 'grass community' and a 'shrub community', respectively, in the Potentilla meadow. The net primary production of the three communities was estimated by harvesting three squares $(0.25~m^2)$ close to the plots used for methane measurements in 2005. It was $386.3\pm12.3~g~m^{-2}$ for the herbaceous communities in the Kobresia meadow, 341.4 ± 17.0 g m⁻² for the herbaceous community and $386.6 \pm 40.4 \,\mathrm{g \, m^{-2}}$ for the shrub community in the Potentilla meadow. In order to separate methane emission by plants from soils, two treatments were set-up as follows: maintaining intact vegetation and removing the aboveground part and live roots. Plexiglas chambers (length versus width: 50×50 cm) were used to collect methane, with 50 cm height for grass communities and 100 cm height for shrub communities (Du et al. in press). Two small electric fans were used to circulate the chamber air. Gas samples were collected in situ using 100 ml plastic syringes every 10 min over a 30 min period at local time from 9:00 to 10:00. Sampling was performed every 4-5 days during the growing season and twice per month in winter. A sampling time of 9:00-10:00 o'clock local time was chosen because diurnal measurement (every 2 hours) showed that these fluxes were similar to the diurnal average. Additionally, it is tough work to collect gases in the field through continuous sampling over 24 hours due to high altitude. Despite this, a diurnal cycle was still monitored once per month, sampling every 2 hours in the daytime and every 3 hours in the night-time. Gas samples outside the chambers were sampled as the control for calculating methane emission rates. All the gas samples were measured within 2 days. In order to prevent an increase in temperature inside the chambers caused by solar radiation, chambers were covered with foam and white waterproof cloth. Air temperature inside and outside the chambers were measured using a thermometer (JM222), showing no observed heat shock during the whole experiment. Air temperature averaged 8.0°C during growing seasons with 79 per cent humidity and -7.0° C in winters with 61 per cent humidity. Sun radiation averaged 20 and 14 MJ m $^{-2}$ during growing seasons and in winters, respectively (table 2). Soil temperature at 5 cm depth and volumetric soil moisture at 10 cm soil depth were monitored during the experimental period and are presented in figure 1.

Methane was analysed by an improved gas chromatograph (HP4890D, Agilent Co. Produced) system with a flame ionization detector. Chromatographic separations were run using a 2 m stainless steel column packed with 13XMS (60/80 mesh).

Table 1. Basic soil properties of the two meadows.

meadow type	soil depth (cm)	pН	organic C (%)	bulk density (g cm ⁻³)	water-holding capacity (%)
alpine K. humilis meadow	0-10	7.3 ± 0.4	5.5	0.75 ± 0.05	53.6
	10-20	7.4 ± 0.5	3.3	1.11 ± 0.09	
alpine P. fruticosa meadow	0-10	6.4 ± 0.2	5.7	0.88 ± 0.07	99.6
	10-20	6.3 ± 0.3	3.7	0.96 ± 0.04	

Table 2. Air temperature, humidity and light conditions in the year 2005 (mean \pm s.d.).

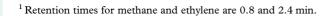
month	temperature (°C)	humidity (%)	radiation (MJ m ⁻²)
January	-12.8 ± 0.1	61 ± 0.4	13.2 ± 0.1
February	-9.8 ± 0.1	57 ± 0.6	13.3 ± 0.2
March	-5.1 ± 0.1	67 ± 0.5	15.3 ± 0.2
April	1.0 ± 0.1	58 ± 0.5	20.4 ± 0.1
May	5.0 ± 0.1	73 ± 0.4	22.6 ± 0.1
June	8.7 ± 0.0	78 ± 0.3	22.6 ± 0.0
July	10.9 ± 0.1	80 ± 0.3	20.6 ± 0.1
August	10.4 ± 0.1	81 ± 0.2	19.4 ± 0.1
September	6.7 ± 0.1	82 ± 0.3	15.0 ± 0.0
October	0.1 ± 0.1	69 ± 0.3	14.2 ± 0.1
November	-7.7 ± 0.1	62 ± 0.3	12.9 ± 0.1
December	-13.7 ± 0.1	55 ± 0.3	11.2 ± 0.1

Injection/detection and column oven temperatures were 200 and 55°C, respectively. Ultra pure N_2 was used as the carrier gas at a rate 1 of 30 ml min $^{-1}$ (Wang et al. 2003). The minimal methane concentration tested by the analytical system was $0.080\pm0.008\,\mu l\,l^{-1}$. A certified methane standard with a concentration of 4.81 $\mu l\,l^{-1}$ (China National Research Center for Certified Reference Materials, Beijing) was used for calibration. Three replicates were measured for each treatment. Average daily CH4 emission rates were estimated as the measured emission rates ($\mu g\,CH_4\,m^{-2}\,h^{-1}$) during local time from 9:00 to 10:00, together with diurnal circles once per month. Methane emission rates by plant communities were calculated by the difference between the treatments with intact vegetation and bare soils.

The difference between treatments was tested by multivariate analysis based on Mann-Whitney test at nonparametric tests software package (SSPS, Inc.). Standard errors of means are presented in the figures as a variability parameter.

3. RESULTS

Methane emissions by plant communities were significantly different. Average emission rates were estimated to be $26.2\pm1.7~\mu g~CH_4~m^{-2}~h^{-1}~(-14.4~to~71.7~\mu g~CH_4~m^{-2}~h^{-1})$ for the grass community in the *Kobresia* meadow and $7.8\pm1.1~\mu g~CH_4~m^{-2}~h^{-1}~(-28.5~to~44.6~\mu g~CH_4~m^{-2}~h^{-1})$ for the grass community in the *Potentilla* meadow over the 3 years' observation (figure 2a). By contrast, shrub communities consumed atmospheric methane at a rate of $5.8\pm1.3~\mu g~CH_4~m^{-2}~h^{-1}~(-36.7~to~46.1~\mu g~CH_4~m^{-2}~h^{-1};$ figure 2a). Seasonal pattern of methane emission by plant communities was very different. Methane emissions by grasses (growing versus winter: $31.8\pm1.6~versus~16.2\pm1.7~\mu g~CH_4~m^{-2}~h^{-1}$ in the *Kobresia* meadow; $9.4\pm1.2~versus~5.0\pm0.9~\mu g~CH_4~m^{-2}~h^{-1}$ in the *Potentilla* meadow) were significantly higher during growing seasons than during dormant



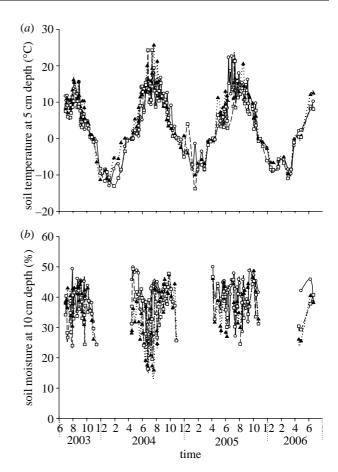


Figure 1. (a) Seasonal soil temperature at 5 cm depth and (b) soil moisture at 10 cm depth from herbaceous communities in the *Kobresia humillis* (circles) and the *Potentilla fructicosa* (triangles) meadows and shrub community in the *Potentilla fructicosa* (squares) meadow. Mean±s.e. of three replicate measurements are presented. No soil moisture data were collected in winter when soils were frozen.

periods. By comparison, the shrub community consumed much more atmospheric methane in winters than during growing seasons $(2.6\pm1.4 \text{ versus } 11.1\pm0.9 \,\mu\text{g CH}_4 \,\text{m}^{-2} \,\text{h}^{-1})$. Bare soils showed a net sink for atmospheric methane with an obviously seasonal variation (figure 2b). The peaks appeared in growing seasons from May to September. Only a very small amount of methane was captured in winters. Methane was consumed by bare soils at a rate of 50.8 μ g CH₄ $\,\text{m}^{-2} \,\text{h}^{-1}$ in the *Kobresia* meadow, which was significantly higher than in the *Potentilla* meadow (34.3 μ g CH₄ $\,\text{m}^{-2} \,\text{h}^{-1}$) during the whole experimental period.

4. DISCUSSION

Wang et al. (2008) showed that shrubs emitted methane to the atmosphere whereas herbaceous plants did not show significant methane emissions in the

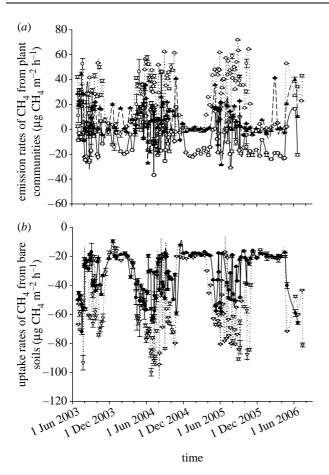


Figure 2. (a) Methane emission rates from different plant communities (squares, shrub community in a *Potentilla* meadow; circles, grass community in a *Kobresia* meadow; filled uptriangles, grass community in a *Potentilla* meadow) and (b) methane uptake rates from bare soils (open downtriangles, bare soils in a *Kobresia* meadow; filled circles, bare soils in a *Potentilla* meadow) over the 3 years' observation period. Mean \pm s.e. of three replicates are presented.

Inner Mongolia steppe. However, this study showed a contrary conclusion that grasses released methane while shrubs consumed methane from the atmosphere. Recently, Kirschbaum & Walcroft (2008) observed that intact corn seedlings consumed atmospheric methane while the other six different plant materials emitted methane at lower rates (0.03- $0.37 \text{ ng g}^{-1} \text{ d.w. h}^{-1}$). This indicates that aerobic methane emission by plants is highly uncertain, and is species dependent (Wang et al. 2008). Two points should be considered in this regard. First, some plants can produce methane while others cannot produce it because evidence showed that methoxyl groups of plant pectin are a precursor of atmospheric methane (Keppler et al. 2008). Second, the aerenchyma in plant bodies may be responsible for methane emission by plants. Numerous studies have shown that plants mediate methane transport through the internal air spaces inside their bodies (Nouchi et al. 1990). The contribution is estimated up to 90 per cent of the total flux in several plant communities (Shannon et al. 1996). Many grasses in the two meadows are cold-tolerant mesophytes (Zhou & Wu 2006) and grow under better soil-water conditions than in the Inner Mongolia steppes. This might result in the

development of aerenchyma in alpine grasses (He et al. 2007), whereas alpine shrubs might have no well-developed aerenchyma inside their bodies. Regarding methane consumption by alpine shrubs, we suggested that it is a result of some epibiotic bacteria on the leaf surface, which oxidize a part of atmospheric methane. However, this explanation is facing a strong challenge owing to a distinctly different seasonal pattern of methane emission by alpine grasses and shrubs. Anyway, the mechanism responsible for methane emissions by alpine plants is needed for further investigations through investigating the aerenchyma in alpine plants as well as their function.

On a biomass basis, methane emission by alpine grasses corresponded to 68.3 ± 7.0 and $22.6\pm$ $3.8 \text{ ng g}^{-1} \text{ d.w. h}^{-1} \text{ in the } Kobresia \text{ meadow and the}$ Potentilla meadow, respectively. These values were in the range of those reported by Keppler et al. (2006; $12-870 \text{ ng g}^{-1} \text{ d.w. h}^{-1}$), but higher than other observed values (Kirschbaum & Walcroft 2008; Wang et al. 2008). Because the Kobresia meadows occupy more than 60 per cent of alpine meadows in the Tibetan Plateau, on a regional basis alpine plants at least contribute 0.13 Tg CH₄ yr⁻¹ in the Tibetan Plateau. This corresponds to 7.5 per cent of methane emissions from mires in China and more than 43 per cent of emissions from the Tibetan mires (Ding & Cai 2002). This indicates that methane emission by alpine plants is important for a regional methane budget.

We thank Prof. Yao Huang for his helpful advice on this study, and Qin Wu, Dong Li, Qiwu Hu, Yuxian He, Jinlong Wa and Jianshe Ge for their help in both the field and the laboratory. We thank four anonymous referees for their helpful comments. This study was supported by the grant of the Knowledge Innovation Program of CAS (KZCX1-SW-01), Natural Science Foundation of China (40471133), GEF/WB project (052456, CHA-GS-Y-4) and 066u0606sz.

Bousquet, P. et al. 2006 Contribution of anthropogenic and natural sources to atmospheric methane variability. *Nature* **443**, 439–443. (doi:10.1038/nature05132)

Chinese Soil Taxonomy Research Group 1995 *Chinese soil taxonomy*, pp. 58–147. Beijing, China: Science Press.

Ding, W. X. & Cai, Z. C. 2002 Estimation of methane emissions from mires in China. *Soils* **34**, 348–353.

Du, Y., Cui, Y., Xu, X., Liang, D., Long, R. & Cao, G. In press. Nitrous oxide emissions from two alpine meadows in the Qinghai–Tibetan Plateau. *Plant Soil*. (doi:10.1007/s11104-008-9727-9)

Dueck, T. A. *et al.* 2007 No evidence for substantial aerobic methane emission by terrestrial plants: a ¹³C-labelling approach. *New Phytol.* **175**, 29–35. (doi:10.1111/j.1469-8137.2007.02103.x)

Ferretti, D. F., Miller, J. B., White, J. W. C., Lassey, K. R., Lowe, D. C. & Etheridge, D. M. 2007 Stable isotopes provide revised global limits of aerobic methane emissions from plants. *Atmos. Chem. Phys.* 7, 237–241.

He, T., Wu, X. M. & Jia, J. F. 2007 Research advances in morphology and anatomuy of alpine plants growing in the Qinghai–Tibet Plateau and their adaptations to environments. *Acta Ecologia Sin.* 27, 2574–2583.

Keppler, F., Hamilton, J. T. G., Braß, M. & Röckmann, T. 2006 Methane emissions from terrestrial plants under

- aerobic conditions. *Nature* **439**, 187–191. (doi:10.1038/nature04420)
- Keppler, F., Hamilton, J. T. G., McRoberts, W. C., Vigano, I., Braß, M. & Röckmann, T. 2008 Methoxyl groups of plant petcin as a precursor of atmospheric methane: evidence from deuterium labelling studies. *New Phytol.* 178, 808–814. (doi:10.1111/j.1469-8137.2008.02411.x)
- Kirschbaum, M. U. F. & Walcroft, A. 2008 No detected aerobic methane efflux from plant material, nor from adsorption/desorption processes. *Biogeosciences Discuss.* 5, 2773–2794.
- Nouchi, I., Mariko, S. & Aoki, K. 1990 Mechanism of methane transport from the rhizosphere to the atmosphere through rice plants. *Plant Physiol.* 94, 59–66.
- Shannon, R. D., White, J. R., Lawson, J. E. & Gilmour, B. S. 1996 Methane efflux from emergent vegetation in peatlands. *J. Ecol.* 84, 239–246. (doi:10.2307/2261359)

- Wang, Y. S., Liu, G. R. & Wang, Y. H. 2003 Simultaneous measurement of CO₂, CH₄ and N₂O emission from terrestrial ecosystem with one improved gas chromatography. *Tech. Equip. Environ. Poll. Contr.* 4, 84–90.
- Wang, Z. P., Han, X. G., Wang, G. G., Song, Y. & Gullidge, J. 2008 Aerobic methane emission from plants in the Inner Mongloia steppe. *Environ. Sci. Technol.* 42, 62–68. (doi:10.1021/es0712241)
- WRB 1998 World reference base for soil resources. Rome, Italy: FAO/ISRIC/ISSS.
- Zheng, D. & Zhu, L. 2000 Formation and evolution, environmental changes and sustainable development on the Tibetan Plateau. Beijing, China: Academy Press.
- Zhou, X. M. & Wu, Z. L. 2006 Vegetation and plants searchers list on The Haibei research station of alpine meadow ecosystem, The Chinese Academy of Science. Xining, China: Qinghai People's Press.